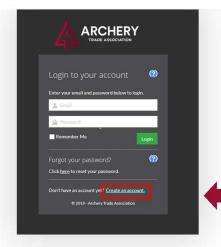
HOW TO APPLY FOR AN ATA MEMBERSHIP

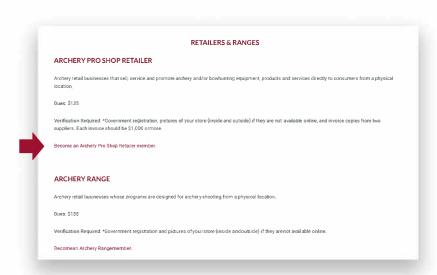


Thank you for your interest in the Archery Trade Association.

To apply for membership, go to archerytrade.org/membership/membership-categories

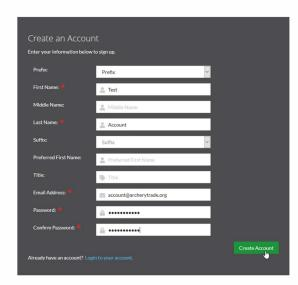
Review the membership categories on this page and click on the link that corresponds with the appropriate category for your business.





Click the "create an account" link, or log in to the ATA member dashboard if you already have an account.

3 Complete the fields, supplying your name, email address and preferred password.
Then click the "create Account" button.







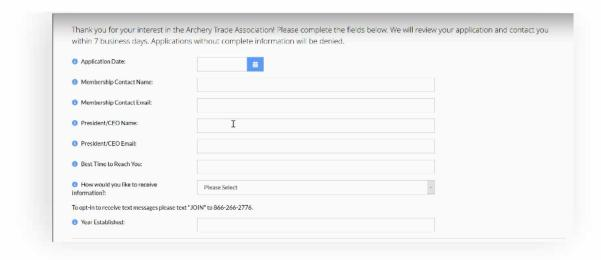
Follow the application wizard, completing all required fields about your organization and clicking the "continue" button after each step.

*When you reach the screen below, you must enter your organization's name or you will not be able to complete the process. Do not select the "Skip" button.



Fill in the fields on the screen below. The questions will be different for each member type.

Upload the appropriate doucuments at the bottom of the screen and click "Next."



Finally, you will be asked to supply credit card information.

Upon receipt, your application will be reviewed by ATA staff and your payment will only be confirmed upon approval of your application. Questions? Contact John Lewis, senior manager of membership at [507] 233-8147 or johnlewis@archerytrade.org.