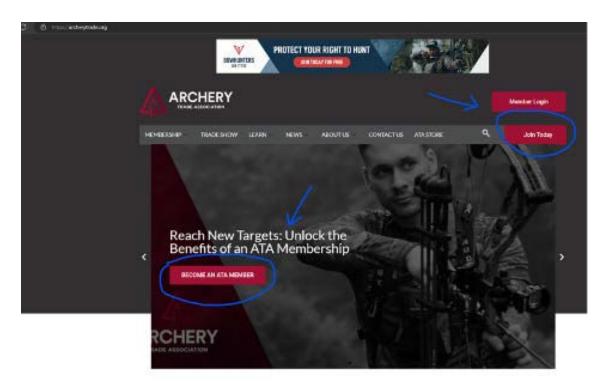
How To Apply for Membership




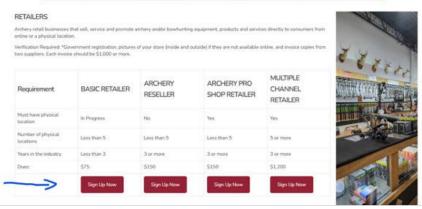


Thank you for your interest in joining the Archery Trade Association. To apply for membership, go to archerytrade.org and click on the "Join Today" button or click on the "Become an ATA Member" button on the home page slide show.

Step 1: Review

Review the membership categories and click on the button that corresponds with the appropriate category for your business.



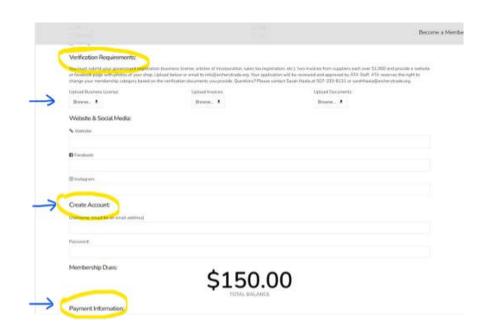


Step 2: Choose Type

Choose the correct membership type and then click on the "Sign Up Now" button to fill out the application.

Step 3: Upload Documents

Upload verification documents requested, create your login credentials, and enter payment information at the bottom of the page. The example shows Pro Shop dues.



Step 4: Submit Your Application

Submit your application and upon receipt, we will review and confirm all verification documents were received. Please allow five to seven business days for the review/approval process.

If you have any questions, please contact Kim Watson, membership director, at [507] 233-8133 or kimwatson@archerytrade.org. Thank you!